

Volvo Wheel Loaders 35.0-40.0 t 341 hp

## L200H HIGH LIFT

This is for sure the biggest update from Volvo since the launch of the L160 High-Lift, some 40 years ago.

#### Tomas Larsson,

Business developer at Wasa-Åkarn AB (Sweden)



As the first manufacturer to offer a high-lift wheel loader back in 1974, we are delighted to present the new L200H High Lift. This is a machine which builds on the success of its predecessor, the L180H High-Lift, to boost productivity and lower operating costs in logging applications.



# More productive

Stronger than its predecessor, the L200H High Lift can be equipped with higher capacity grapples and carry heavier loads. Featuring additional reinforcements, this is a machine designed to handle more cubic meters per hour.


#### 13% larger grapple

Customize the machine for your application with a wide range of upgraded grapples. Building on our long heritage in manufacturing high-lift wheel loaders, we have developed our own range of reinforced, higher capacity grapples. Available up to  $4.3 \, \mathrm{m}^2$ , our grapples are optimized in both size and shape to facilitate easy filling.



#### Stronger rotator unit

To help you reach any log on the stack, the rotator unit offers 360° rotation and a tilting function. The new design minimizes service requirements.



#### Increased stability

The 875-type, low-profile tires as standard provide the extra stability needed for an increased load capacity, along with a long tire life. What's more, the upgraded dampening system on the rotator unit minimizes load swing and increases operator comfort.





## LIFT UP TO 27% MORE

Reap the rewards of a maximum 11.2-tonne lifting capacity, made possible by the new loading unit, which features a reinforced lift arm system, cross beam and rotator unit.

# Proven fuel efficiency

Building on the proven technology of its predecessor, the L200H High Lift delivers the superb levels of fuel efficiency you would expect from a Volvo machine.

#### Reverse By Braking

Extend component life and increase operator comfort with Reverse By Braking – patented by Volvo. The braking function slows the machine by reducing engine rpm when the operator wants to change direction, automatically applying the service brakes, which eases machine operation and reducing stress on the drivetrain.



#### Eco pedal

First introduced by Volvo, the eco pedal encourages economical machine operation by applying a mechanical push-back force in response to excessive use of the accelerator.



#### Connected to efficiency

Fuel is one of the most significant operational costs and Fuel Efficiency Reports help to identify areas where improvements can be made. If you need further support putting insight into action, your Volvo dealer is on hand to help you develop a plan to deliver long-term efficiency gains.





# EFFICIENT PERFORMANCE

The gear shifting ratio has been optimized to adapt to the maximum expected workload, resulting in fast acceleration and smooth operation. Proven technologies such as OptiShift and lock-up transmission further enhance fuel efficiency.

## Load Assist NEW!

Gain access to a set of tools designed to unlock the full potential of your Volvo Wheel Loader, helping to boost the productivity, efficiency and profitability of your operation.

#### **Operator Coaching**

As machines become more advanced, Operator Coaching helps to ensure that the Volvo Wheel Loader is used to its full potential. The tool provides real-time information and guidance to operators, helping them understand how their actions influence machine productivity and efficiency, as well as identifying areas for improvement in their operating technique.





#### **Tire Pressure Monitoring System**

Optimize tire life and save time spent on machine inspections with the support of the Tire Pressure Monitoring System. The system monitors the pressure and temperature of both air-inflated and hydro-inflated tires, all from the comfort of the cab.



#### Integrated rear-view

When installed, the rearview camera and radar detect system – which gives a visual and audible alert to the operator of unseen on-coming objects – are integrated into the Volvo Co-Pilot display.





# ON-BOARD WEIGHING

Eliminate overloading, underloading, reweighing and waiting times with the support of On-Board Weighing, providing real-time insights into the grapple's load and payload of the load receiver. A customizable alert notifies the operator if the grapple load exceeds a set limit, helping to maintain machine stability and jobsite safety.

## The operator's choice

Step inside the best cab on the market, equipped with new high-lift specific features to keep operators comfortable and productive.

#### Precision control

Ensure precise control of the hydraulics from the specially designed multi-function lever. Operators can now easily tailor the joystick to their preferences from the convenience of their smartphone or tablet, via a password-protected Bluetooth connection.

#### **Comfort Drive Control**

To reduce operator fatigue and improve productivity, Comfort Drive Control gives you the opportunity to steer the machine using a lever instead of the steering wheel – particularly effective for fast-paced truck unloading.





#### More visibility

The optional front view camera provides visibility of what is happening at the front of the machine and on top of the stack, displayed on a dedicated in-cab monitor.



# COMFORTABLY PRODUCTIVE

The L200H High Lift truly provides the best operating experience in the industry. With a choice of seats – right up to the fully adjustable premium seat – and available with a 3-point seatbelt, operators will benefit from a spacious design, ergonomic layout and outstanding visibility.

### Log more time

Long service life, reduced maintenance requirements, straightforward access to service points and a range of complementary services help to keep maintenance costs down and uptime to a maximum.

#### Reduced maintenance requirements

Keep time spent on maintenance to a minimum and stay working harder for longer, thanks to the maintenance free rotator unit, 1000 hour engine service intervals and automatic lubrication.



#### Staying cool

The external axle oil cooling system reduces axle temperature, increasing the lifetime of the axles and brakes, along with an axle oil filter which increases the axle oil change interval to 4 000-hours. A hydraulically-driven cooling fan regulates the temperature of vital components, securing long-lasting performance – the reverse functionality blows air in the opposite direction, to enable self-cleaning.



#### Easy oil changes

Quick connectors make changing the hydraulic oil, transmission oil, engine oil and front axle oil fast and easy, while helping to avoid spillage and contamination.



#### Get connected, boost uptime

Maximize machine uptime and reduce repair costs with CareTrack telematic system. Choose to keep track of your machine yourself or let us take care of it with ActiveCare, providing 24/7 monitoring and weekly reports. ActiveCare is part of a portfolio of Uptime Services, including maintenance and repair agreements, extended warranties, and more.





# GREATER SERVICE ACCESS

For easy servicing, the Volvo cab can be tilted to either a  $30^{\circ}$  or  $70^{\circ}$  angle, combined with an electronically operated engine hood. Inspecting and cleaning the engine compartment is now even easier thanks to additional side handrails as well as easily removed and repositioned covers.

# Reaching new heights

#### Superb fuel efficiency

- Optimized gear ratio for fast acceleration and smooth operation
- OptiShift Reverse By Braking, Lock-up transmission
- Eco pedal
- Fuel Efficiency Report

#### Load Assist NEW!

- On-Board Weighing
- Tire Pressure Monitoring System
- Operator Coaching
- Integrated rearview camera and optional radar detect system

### The operator's choice

- Customizable joystick via smartphone/Bluetooth
- Front-view camera (Option)
- Adjustable premium seat with 3-points seatbelt (Option)
- Comfort Drive Control: lever-steering (Option)
- Operator Training Program

#### Keep moving

- 4 000hr axle oil change intervals
- 1 000hr engine service intervals
- Reversible hydraulically-driven cooling fan
- Automatic lubrication system
- ActiveCare
- Genuine Volvo Parts, Maintenance and repair agreements

#### Straightforward servicing

- Quick oil drain/fill connectors for hydraulics, transmission, engine and front axle
- Easier to inspect and clean the engine compartment thanks to additional handrails on both sides, electronically-operated engine hood and easy-to-remove/reposition covers
- Tilting cab
- Brake wear indicators located on the wheels
- Replaceable breather filters



#### Lift up to 27% more

- Up to 11.2 tonne lifting capacity
- Range of Volvo grapples Up to 13% larger (4.3m²)
- Stronger rotator unit with integrated dampening system
- Wide, low-profile tires

#### A proven concept since 1974

- Lift arm system enabling log stacks up to 6.9 meters
- Faster travel on rough terrain
- Ability to operate on unpaved ground
- Minimize risk of damaging paved surfaces
- Log pusher (Option): up to 30% higher stack



### L200H High Lift in detail

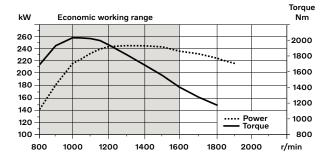
#### Engine

V-ACT Stage V, 13 liter, 6-cylinder straight turbocharged diesel engine with 4 valves per cylinder, overhead camshaft and electronically controlled unit injectors. The engine has wet replaceable cylinder liners and replaceable valve guides and valve seats. The throttle applications is transmitted electrically from the throttle pedal or the optional hand throttle.

Air cleaning: Two-stage: Pre stage filter - primary filter.

Cooling system: Hydrostatic, electronically controlled fan and intercooler of the air-to-air type.

Engine	Volvo	D13J
Max. power at	r/min	1300 - 1400
ECE R120 net	kW	251
	hp	341
ISO 9249, SAE J1349 net	kW	250
	hp	340
Max. torque at	r/min	1000
SAE J1995 gross	Nm	2 030
ISO 9249, SAE J1349 net	Nm	2 024
Economic working range	r/min	800 - 1600
Displacement	1	12.8



#### Brake system

Service brake: Volvo dual-circuit system with nitrogen-charged accumulators. Outboard-mounted fully hydraulic operated, fully sealed oil circulation-cooled wet disc brakes. The operator can select automatic disengagement of the transmission when braking, using Contronic.

Parking brake: Dry disc brake. Applied by spring force, electro-hydraulic

release with a switch on the instrument panel.

Secondary brake: Dual brake circuits with rechargeable accumulators.

One circuit or the parking brake fulfills all safety requirements.

Standard: The brake system complies with the requirements of ISO 3450.

Number of brake discs per wheel

I 2 x 1.0 + 1 x 0.5 Accumulators

#### Electrical System

#### Central warning system:

Contronic electrical system with central warning light and buzzer for following functions: - Serious engine fault - Low steering system pressure Over speed warning engine - Interruption in communication (computer fault) Central warning light and buzzer with the gear engaged for the following charge air temperature - Low coolant level - High coolant temperature - High crank case pressure - Low transmission oil pressure - High transmission oil temperature - Low brake pressure - Engaged parking brake - Fault on brake charging - Low hydraulic oil level - High hydraulic oil temperature -Overspeeding in engaged gear - High brake cooling oil temperature front

Voltage	V	24
Batteries	V	2 x 12
Battery capacity	Ah	2 x 170
Cold cranking capacity, approx	Α	1000
Alternator rating	W/A	2 280/80
Starter motor output	kW	7

at oscillation

**Torque converter:** Single-stage. **Transmission:** Volvo countershaft transmission with single lever control. Fast and smooth shifting of gears with Pulse Width Modulation (PWM)

valve. Torque converter with lockup. **Transmission:** Volvo Automatic Power Shift (APS) with fully automatic shifting 1-4 and mode selector with 4 different gear shifting programs, including AUTO. Also equipped with Rimpull control to avoid wheel spin. Axles: Volvo fully floating axle shafts with planetary hub reductions and nodular iron axle housing. Fixed front axle and oscillating rear axle. 100% differential lock on the front axle.

Transmission	Volvo	HTL 223
Torque multiplication, stall ratio		2.09:1
1st gear	km/h	6
2nd gear	km/h	13
3rd gear	km/h	24
4th gear	km/h	38
Note: 4th gear limited by ECU		
Front axle/rear axle		AWB 40B
Rear axle oscillation	±°	13
Ground clearance	mm	540

13

#### Cab

Instrumentation: All important information is centrally located in the operator's field of vision. Display for Contronic monitoring system. Heater and defroster: Heater coil with filtered fresh air and fan with auto and 11 speeds. Defroster vents for all window areas. Operator's seat: Operator's seat with adjustable suspension and

retractable seatbelt. The seat is mounted on a bracket on the rear cab wall. The forces from the retractable seatbelt are absorbed by the seat rails.

Standard: The cab is tested and approved according to ROPS (ISO 3471),
FOPS (ISO 3449). The cab meets with requirements according to ISO 6055 (Operator overhead protection - Industrial trucks) and SAE J386 ("Operator Restraint System").

Refrigerant of the type R134a is used when this machine is equipped with oir conditioning. Contains fluorinated groupbases are P124a. Global.

with air conditioning. Contains fluorinated greenhouse gas R134a, Global Warming Potential 1.430 t CO<sub>2</sub>-eq

Ventilation	m³/min	9
Heating capacity	kW	16
Air conditioning (optional)	kW	7.5

#### Steering System

Steering system: Load-sensing, hydrostatic articulated steering. System supply: The steering system has priority feed from a loadsensing axial piston pump with variable displacement.

Steering cylinders: Two double-acting cylinders.

Steering cylinders		2
Cylinder bore	mm	90
Rod diameter	mm	60
Stroke	mm	525
Working pressure	MPa	21
Maximum flow	l/min	252
Maximum articulation	±°	37

#### Service Refill

Service accessibility: Large, easy-to-open hood covering whole engine department, electrically operated. Fluid filters and component breather air filters promote long service intervals. A quick-fit adapter on the hydraulic tank provides faster hydraulic oil fill. Possibility to monitor, log and analyze data to facilitate troubleshooting.

Fuel tank	1	366
DEF/AdBlue® tank	1	31
Engine coolant	1	55
Hydraulic oil tank	1	156
Transmission oil	1	48
Engine oil	1	50
Axle oil front	1	46
Axle oil rear	1	55

#### Lift Arm System

The Volvo high-lift arm system is a rugged and stable in-house design, with optimized visibility throughout the work cycle. The new lift arm design gives increased lift height and the possibility to rotate the grapple 360 degrees fully open at top position. The lift height is up to 6 meters under closed grapple. The lift arm system also integrates windshield protection.

Lift cylinders		2
Cylinder bore	mm	140
Piston rod diameter	mm	110
Stroke	mm	2 242
Tilt cylinder		2
Cylinder bore	mm	140
Piston rod diameter	mm	70
Stroke	mm	691

#### Hydraulic system

System supply: Two load-sensing axial piston pumps with variable displacement. The steering function always has priority from one of the pumps. Valves: Two main valves. Main valve 1: 2 spool control valve for lift- and tilt function. Main valve 2: 4 spool control valve for grapple, grapple tilt, rotator and log pusher (extra equipment).

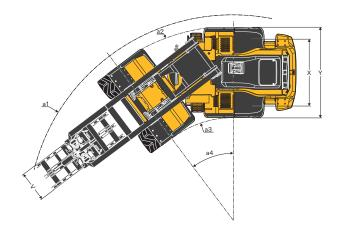
Filter: Full flow filtration through 10 micron (absolute) filter cartridge.

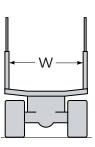
Working pressure maximum, pump 1	MPa	20
Working pressure maximum, pump 2	MPa	28
Pilot system	MPa	3.2 - 4.0
Lower, empty (top to bottom)	s	6

#### Sound Level

Sound pressure level in cab according to ISO	6396	
$L_pA$	dB	70
External sound level according to ISO 6395 a 2000/14/EC	and EU Noise Directive	
L <sub>WA</sub>	dB	108

### **Specifications**



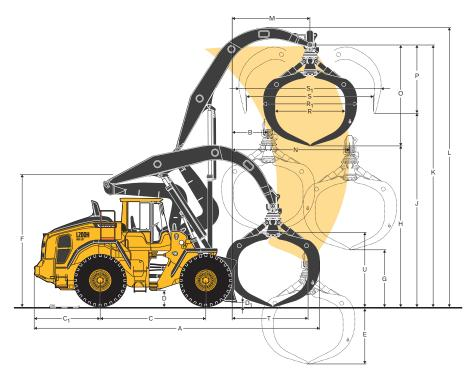


Tires: 875/65 R29*		
Rotating grapple, 360°, 4.3 m², 54578540		
В	mm	1 210
С	mm	3 550
C <sub>1</sub>	mm	2 230
D Ground clearance	mm	540
D <sub>1</sub> Ground clearance with log pusher	mm	250
F Min machine height with grapple tilted forward	mm	4 790
K	mm	9 070
L	mm	9 630
M	mm	2 610
N	mm	3 970
T	mm	2 540
U	mm	2 500
X	mm	2 400
Υ	mm	3 260
a <sub>1</sub>	mm	7 390
a <sub>2</sub>	mm	6 980
a <sub>3</sub>	mm	3 680
a <sub>4</sub>	0	± 37
Log pusher length**	mm	200

\* The 775/65 R29 tires affect the dimensions B, E, M, N, T by +70 mm and heights G, H, J, K, L by -70 mm.

\*\* The log pusher affects the length A by +200 mm and the lengths B, M, N by -200 mm.

Note: When unloading a vehicle, the log grapple's width (R) should be the same or less compared to the distance between the "stakes" (W) on the vehicle.



			Round shaped						Heart shaped	
Tires: 875/65 R29						O				
Order no.		55019257	55019260	55019263	55019272	55019148	55019230	55019243	54578540	55019237
Clamping			Ch	ain			Ar	ms		Arms
Grapple area	m²	3.4	3.7	4	4.3	3.4	3.7	4	4.3	3.7
A	mm	9 620	9 680	9 740	9 770	9 620	9 680	9 740	9 770	9 680
E	mm	1560	1 680	1800	1920	1560	1680	1800	1920	1 860
G	mm	2 250	2 130	2 010	1890	2 250	2 130	2 010	1890	1 950
Н	mm	5 980	5 860	5 740	5 620	5 980	5 860	5 740	5 620	5 680
J	mm	6 890	6 830	6 770	6 710	6 890	6 830	6 770	6 710	6 740
0	mm	3 090	3 210	3 330	3 450	3 090	3 210	3 330	3 450	3 390
P	mm	2 180	2 240	2 300	2 360	2 180	2 240	2 300	2 360	2 330
R	mm	2 400	2 400	2 400	2 400	2 400	2 400	2 400	2 400	2 400
R <sub>1</sub>	mm	3 070	3 130	3 190	3 220	3 070	3 130	3 190	3 220	3 130
S	mm	3 730	3 950	4 160	4 370	3 730	3 950	4 160	4 370	4 210
S <sub>1</sub>	mm	4 300	4 500	4 700	4 900	4 300	4 500	4 700	4 900	4 410
V	mm	1 100	1100	1100	1 100	1 100	1 100	1100	1100	900
Grapple weight	kg	2 520	2 580	2 650	2 750	2 870	2 950	3 060	3 140	2 880
Max working load*	kg	11 150	11 090	11 030	10 920	10 800	10 730	10 620	10 540	10 790
Operating weight**	kg	36 300	36 360	36 420	36 520	36 650	36 720	36 830	36 910	36 650
Timber		Х	х	Х	Х	Х	Х	Х	Х	
Shortwood (pulpwood)										X
Unloading against wall										X
Tire availability		775 8	& 875	8	75	775 8	k 875	87	75	775 & 875

\* Fully articulated, with tire deflection, boom retracted by ~750 mm with 875 tires and by ~850 mm with 775 tires.

\*\* Including liquid in rear tires.

Note: Log pusher increases operating weight by 970 kg. Radiator grille guard (WL86023) increases operating weight by 130 kg and increases the working load by 100 kg. Fire suppression system increases operating weight by 85 kg.

### Equipment

#### STANDARD EQUIPMENT

#### Engine

Exhaust after-treatment system

Three-stage air cleaner, pre-cleaner, primary and secondary filter

Indicator for coolant level

Preheating of induction air

Fuel pre-filter with water trap

Fuel filter

Crankcase breather oil trap

Reversible cooling fan

Exterior radiator air intake protection

#### Drivetrain

Automatic Power Shift

Fully automatic gearshifting, 1-4

PWM-controlled gearshifting

Forward and reverse switch by hydraulic lever console

Rimpull control

Indicator glass for transmission oil level

Differentials: Front, 100% hydraulic differential lock. Rear, conventional.

OptiShift

Lock-up first gear

#### **Electrical System**

24 V, pre-wired for optional accessories

Alternator 24V/80A/2280W

Battery disconnect switch

Fuel gauge

Hour meter

Electric horn

Instrument cluster:

Diesel Exhaust Fluid/AdBlue level

Transmission temperature Coolant temperature

Instrument lighting

Lighting:

Twin halogen front headlights with high and low beams

Parking lights

Double brake and tail lights

Turn signals with flashing hazard light function

Halogen work lights (2 front and 2 rear)

#### STANDARD EQUIPMENT

Contronic monitoring system

Monitoring and logging of machine data

Contronic display

Fuel consumption

Diesel Exhaust Fluid/AdBlue consumption

Ambient temperature

Test function for warning and indicator lights

Test function, sound level at max fan speed

Warning and indicator lights:

Battery charging Parking brake

Warning and display message:

Regeneration

Engine coolant temperature

Charge-air temperature

Engine oil temperature

Engine oil pressure

Transmission oil temperature Transmission oil pressure

Hydraulic oil temperature

Brake pressure

Parking brake applied

Brake charging
Overspeed at direction change

Axle oil temperature

Steering pressure

Crankcase pressure

Attachment lock open

Safety Belt Warning

Level warnings:

Fuel level

Diesel Exhaust Fluid/AdBlue level

Engine oil level

Engine coolant level

Transmission oil level

Hydraulic oil level Washer fluid level

Engine torque reduction in case of malfunction indication:

High engine coolant temperature

High engine oil temperature

Low engine oil pressure

High crankcase pressure High charge-air temperature

Engine shutdown to idle in case of malfunction indication:

High transmission oil temperature Slip in transmission clutches

Keypad, background lit

Start interlock when gear is engaged

#### STANDARD EQUIPMENT

#### Hydraulic system

Main valve, double acting 2-spool with hydraulic pilots

Variable displacement axial piston pumps (3) for:

1 Working hydraulics, Pilot hydraulics and Brake system

2 Working hydraulics, Pilot hydraulics, Steering and Brake system

3 Cooling fan and Brake system

Electro-hydraulic servo controls

Electronic hydraulic lever lock

Automatic boom kick-out

Automatic bucket positioner

Double-acting hydraulic cylinders

Indicator glass for hydraulic oil level

Hydraulic oil cooler

Boom suspension system

#### Brake system

Dual brake circuits

Dual brake pedals

Secondary brake system

Parking brake, electro-hydraulic

Brake wear indicators

Oil cooler and filter front & rear axle

#### Cab

#### ROPS (ISO 3471), FOPS (ISO 3449)

Single key kit door/start

Acoustic inner lining

Cigarette lighter, 24 V power outlet

Lockable door

Cab heating with fresh air inlet and defroster

Fresh air inlet with two filters

Automatic heat control

Floor mat

Dual interior lights

Interior rear-view mirrors

Dual exterior rear-view mirrors

Sliding window, right side

Tinted windshield glass

Retractable seatbelt (SAE J386)

Adjustable steering wheel

Storage compartment

Document pocket

Sun visor

Beverage holder

Windshield washer front and rear

Windshield wipers front and rear

Interval function for front and rear wipers

#### STANDARD EQUIPMENT

#### Service and maintenance

Automatic lubrication system

Engine oil remote drain and fill

Transmission oil remote drain and fill

Lubrication manifolds, ground accessible

Pressure check connections: transmission and hydraulic, quick-connects

Quick-fit hydraulic oil fill

Tool box, lockable

#### External equipment

Orange hand rails

Fenders, front and rear

Viscous cab mounts

Rubber engine and transmission mounts

Frame, joint lock

Vandalism lock prepared for Engine compartment Radiator grille

Lifting eyes

Tie-down eyes

Fabricated counterweight

Counterweight, pre-drilled for optional guards

#### Other equipment

Counterweight, logging

### **Equipment**

#### OPTIONAL EQUIPMENT

Engine

Air pre-cleaner, cyclone type

Air pre-cleaner, oil-bath type

Air pre-cleaner, turbo type

Engine auto shutdown

Engine delayed shutdown

Engine block heater

Fuel fill strainer

Fuel heater

Hand throttle control

Max. fan speed, hot climate

Radiator, corrosion-protected

Reversible cooling fan and axle oil cooler

Tires

775/65 R29

875/65 R29

Drivetrain

Speed limiter

**Electrical System** 

Anti-theft device

Emergency stop

Locking device, Tag out Lock out

Headlights, assym. left

License plate holder, lighting

Rear vision system, colour LCD monitor in the cab

Reduced function working lights, reverse gear activated

Reverse alarm, audible

Reverse alarm, audible, multi-frequency

Reverse warning light, strobe lighting

Side marker lamps

Warning beacon LED

Warning beacon LED automatic

LED Head Light

LED tail light

LED working lights, attachments

LED working lights on cab, front and rear

LED working lights on cab, front, 2 alt. 4 LED lamps

LED working lights on cab, rear, 2 alt. 4 LED lamps

LED working lights, rear in grille, 2 LED lamps

LED working lights, front above head lamps, 2 LED lamps

LED work lights, side on cab, 4 LED lamps

LED work lights, attachments, 6 LED lamps

LED light packages

Working lights halogen, attachments

Working lights on cab halogen, front and rear

Working lights on cab halogen, rear

Electrical distribution unit 24 volt

Radar detect system

Jump start connector, NATO-Type

OPTIONAL EQUIPMENT

Hydraulic system

Hydraulic fluid, biodegradable, Volvo

Hydraulic fluid, fire-resistant

Hydraulic fluid, for hot climate

Brake system

Stainless steel, brake lines

Cah

Anchorage for Operator's manual

Automatic Climate Control, ACC

ACC control panel, with Fahrenheit scale

Asbestos dust protection filter

Ashtray

Cab air pre-cleaner, cyclone type

Carbon filter

Cover plate, under cab

Lunch box holder

Volvo Armrest, operator's seat, left

Operator's seat, Volvo air susp, heavy-duty, high back, heated

Operator's seat, (air seat std) 2-point seat belt

Operator's seat, (air seat std) 3-point seat belt

Operator's seat, Premium Comfort ISRI

Operator's seat, Premium Comfort ISRI 3-point seat belt

Radio installation kit incl. 12 volt outlet, left side

Radio installation kit incl. 12 volt outlet, right side

Radio (with AUX, Bluetooth and USB connection)

DAB Radio

Subwoofer

Steering wheel knob

Sun blinds, rear windows

Sun blinds, side windows

Timer cab heating

Window, sliding, door

Universal door/ignition key

Remote door opener

Forward view mirror

Cab heater power outlet 240V

Delayed Engine Shutdown

Service and maintenance

Oil sampling valve

Refill pump for grease to lube system

Tool kit

Wheel nut wrench kit

Quick engine oil change

Cleaner kit, with air blow gun

ROX, rapid oil exchange pump

CareTrack, GSM, GSM/Satellite

Telematics, Subscription

#### **OPTIONAL EQUIPMENT**

#### Protective equipment

Belly guard rear

Belly guard rear, oil pan

Center hinge and rear frame guard

Cover plate, rear frame

Cab roof, heavy-duty

Guards for front headlights

Guards for radiator grill

Guards for tail lights

Windows, side and rear guards

External equipment

Cab ladder, rubber-suspended

Fire suppression system

Handles on counterweight

Counterweight, signal painted, chevrons

Mudguards, full cover wideners and prot. Included

Tow hitch

#### OPTIONAL EQUIPMENT

#### Other equipment

CE-marking

Comfort Drive Control (CDC)

Secondary steering with automatic test function

Sound decal, EU

Sound decal, USA

Reflecting stickers (decals), machine contour

Reflecting stickers (stripes), machine contour Cab

Option for machines without dinitrol

Noise reduction kit, exterior

Sign, slow moving vehicle

Sign, 50 km/h

Attachments

Log grapples

#### SELECTION OF VOLVO OPTIONAL EQUIPMENT

#### Log pusher



Load Assist suite of tools



LED light packages



Front-view camera



Air pre-cleaner









Not all products are available in all markets. Under our policy of continuous improvement, we reserve the right to change specifications and design without prior notice. The illustrations do not necessarily show the standard version of the machine.

### V O L V O